# LOGGING INTO THE AIM STUDENT PORTAL

**Disability Access Center** 

Walb Student Union, Room 113

- (E) dac@pfw.edu
- (P) 260-481-6657
- (W) <a href="https://www.pfw.edu/dac">https://www.pfw.edu/dac</a>

#### **Step-By-Step Guide**

- Step 1: Go to the Disability Access Center Website
  - https://www.pfw.edu/dac
- Step 2: On the right side of the page under AIM Portal will be the AIM STUDENT PORTAL
  - Click the AIM Student Portal Link
- Step 3: Log into the AIM STUDENT PORTAL using your Purdue Fort Wayne username and password
- Step 4: Logging into Online Services for New Students and New Notetakers
- Step 5: Explore your AIM STUDENT PORTAL



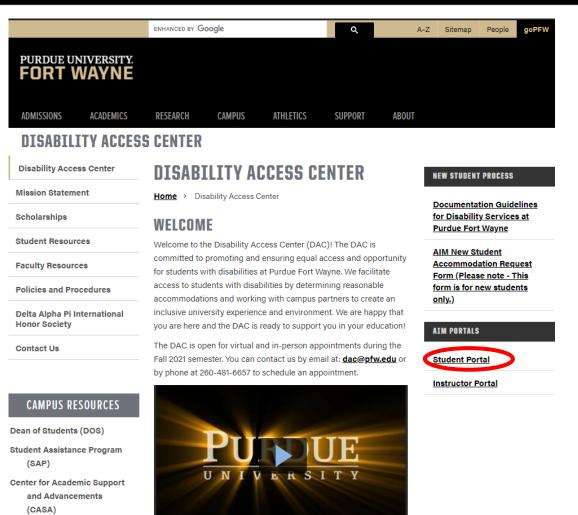
Student Handbook

Welter F. Helmier Library

**Step 1: Go to the Disability Access Center** Website

www.pfw.edu/dac

Step 2: On the right side of the page under AIM Portal will be the AIM Student Portal

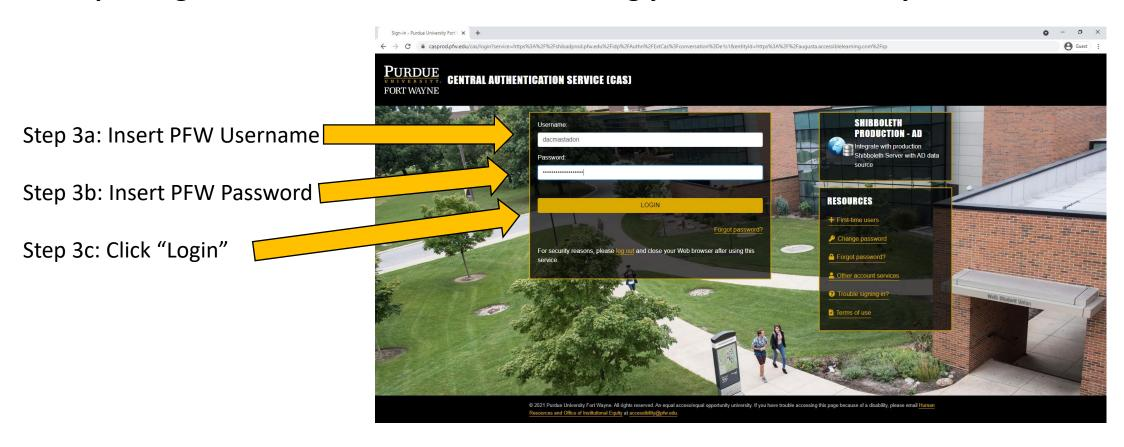


© 1x ▶

0:00 /7:44



#### Step 3: Log into the AIM STUDENT PORTAL using your Purdue Fort Wayne credentials





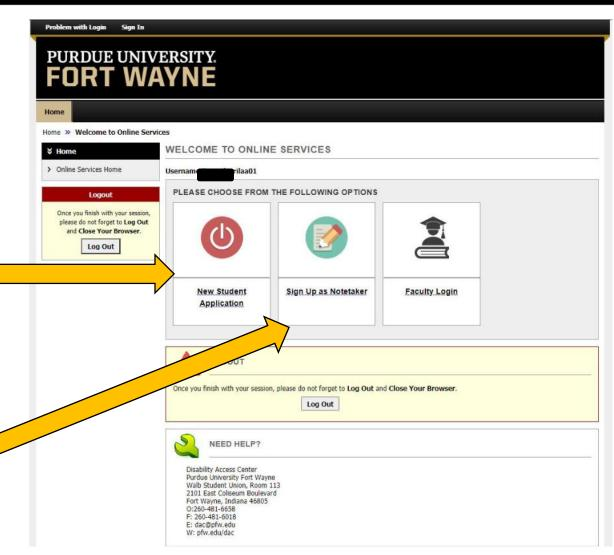
Step 4: You may be sent to the AIM Portal and have the option to login to the Online Service if you are a new student to the DAC.

**Choose New Student Application to** begin the Accommodation Request Process.

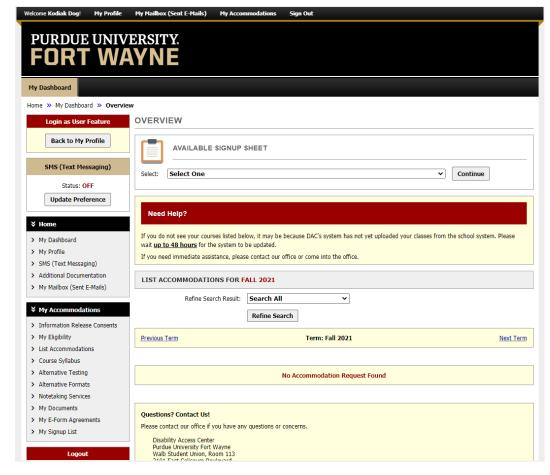
#### OR

If you are a notetaker you can sign up as a notetaker here.





#### **Step 4: Explore your AIM STUDENT PORTAL**





### Helpful Links

#### **Bookmark Quick Links to Access the DAC and AIM Portal**

- Disability Access Center
  - https://www.pfw.edu/dac
- AIM Student Portal
  - https://augusta.accessiblelearning.com/PFW/



# QUESTIONS?

#### **Contact the Disability Access Center:**

Email: dac@pfw.edu

Phone: 260-481-6657

Location: Walb Student Union, Room 113

